

RMB Tracker Monthly reporting and statistics on renminbi (RMB) progress towards becoming an international currency

In October 2021, the RMB has retained its position as the fifth most active currency for global payments by value, with a share of 1.85%. Overall, RMB payments value decreased by 19.40% compared to September 2021, whilst in general all payments currencies decreased by 4.39%.

In terms of international payments excluding payments within the Eurozone, the RMB ranked 7th with a share of 1.22% in October 2021.



RMB's share as a global payments currency

Live and delivered, MT 103 and MT 202 (Customer initiated and institutional payments) Messages exchanged on SWIFT. Based on value.

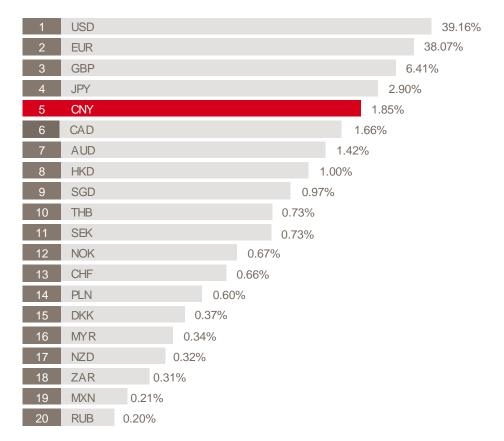
October 2019

1	USD							4
2	EUR							33.5
3	GBP						7	.00%
4	JPY						3.64	%
5	CAD						1.73%	
6	CNY					1.6	5%	
7	AUD					1.63%		
8	HKD					1.33%		
9	SGD				0.9	9%		
10	THB				0.98%			
11	CHF				0.95%			
12	SEK			0.77	7%			
13	NOK			0.71%				
14	PLN		0	.56%				
15	DKK		0.54	%				
16	MYR		0.40%					
17	ZAR	0	.39%					
18	NZD	0.29	%					
19	MXN	0.28%						
20	CLP	0.22%						

October 2021

40.64%

33.56%

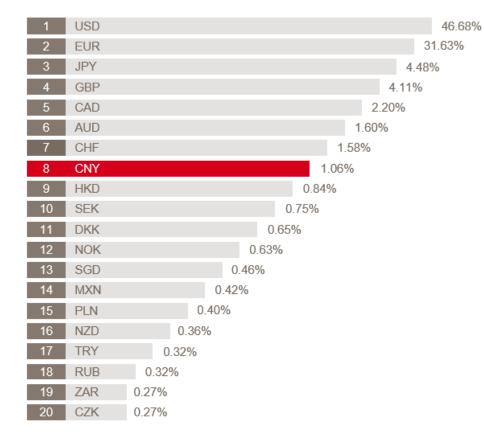




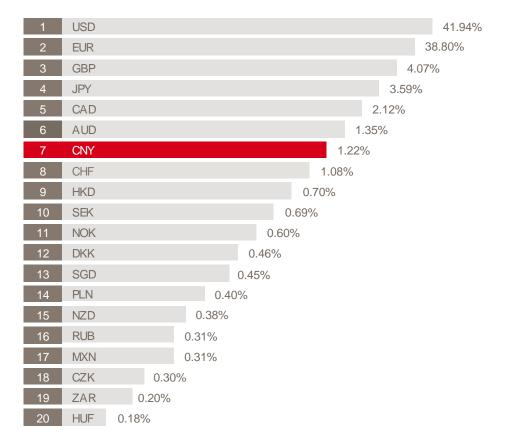
RMB's share as an international payments currency - Excluding payments within Eurozone

Live and delivered, MT 103 and MT 202 (Customer initiated and institutional payments), Excluding payments within Eurozone Messages exchanged on SWIFT. Based on value.

October 2019

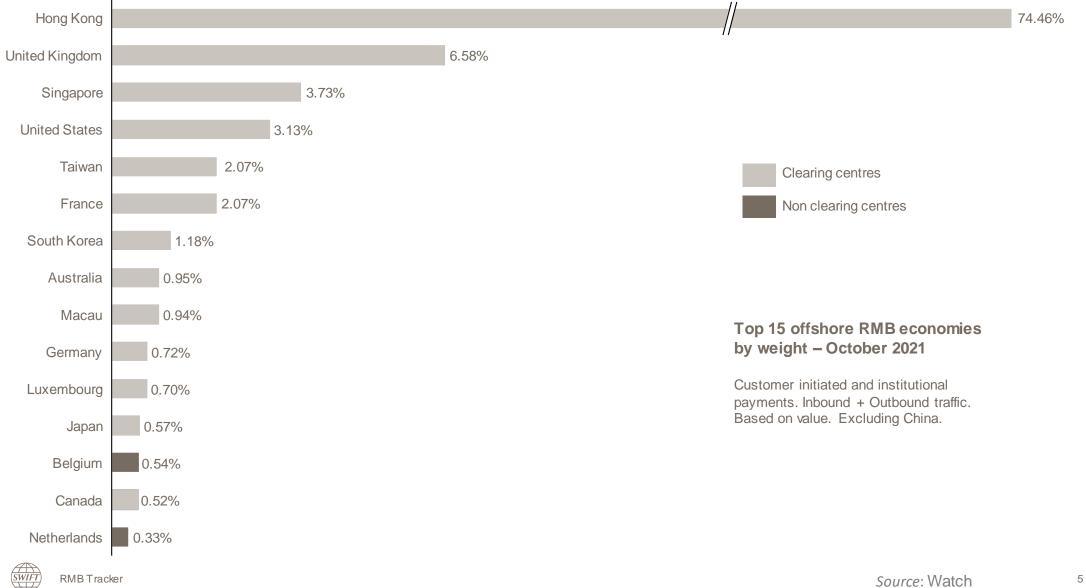


October 2021



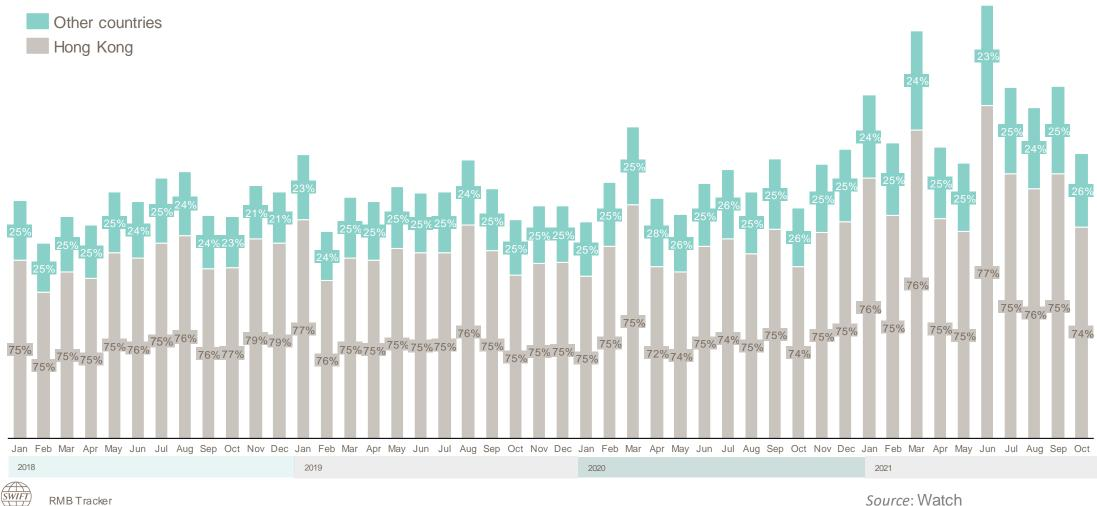
RMBTracker

SWIFT



Offshore RMB payments evolution

Customer initiated and institutional payments. Excluding China. Messages exchanged on SWIFT. Based on value.

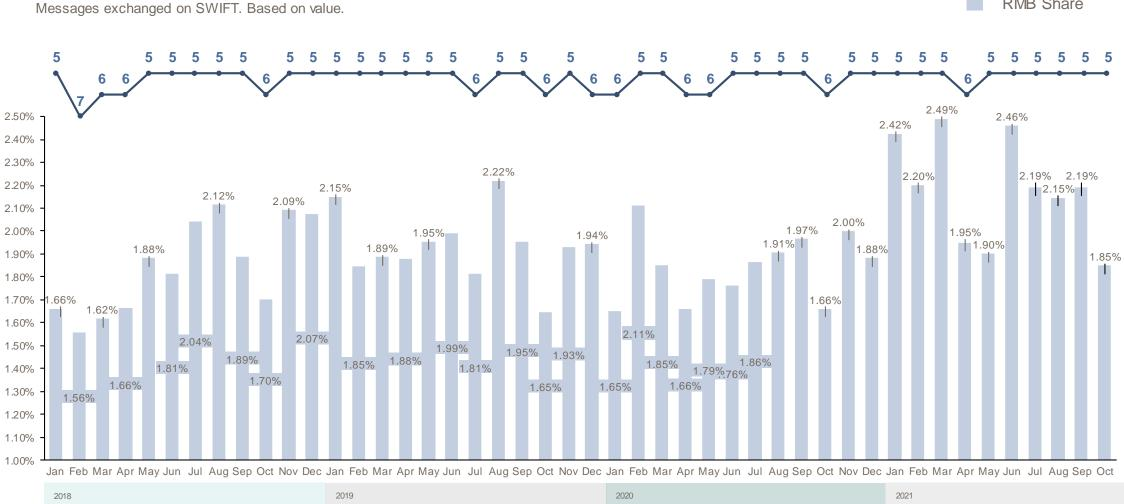


RMB Tracker

Powered by SWIFT BI

Evolution of RMB's share as a global payments currency

Live and delivered, MT 103 and MT 202 (Customer initiated and institutional payments)



SWIFT

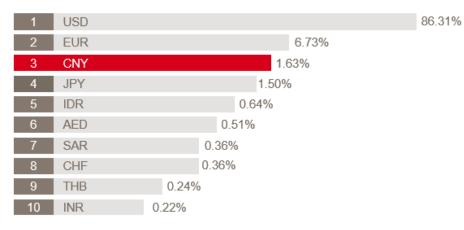
----- F



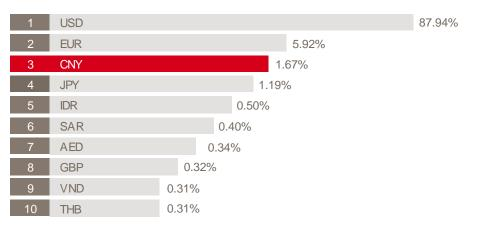
RMB's share as a global currency in trade finance market

Live and delivered, MT 400 and MT 700. Messages exchanged on SWIFT. Based on value.

October 2019



October 2021

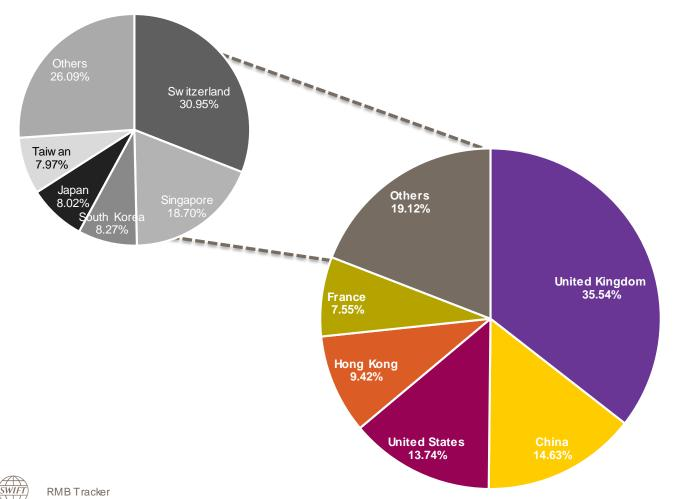




RMB Tracker

Top economies doing FX Spot transactions in RMB

FX confirmations, including central banks, inter-group only. MT 300 messages exchanged on SWIFT. Based on value. October 2021



Currency used in FX Spot

FX confirmations, including central banks, inter-group only. MT 300 messages exchanged on SWIFT. Based on value, currency bought sent. October 2021

POSITION	SPOT		
1	USD		
2	EUR		
3	GBP		
4	JPY		
5	CAD		
6	CNY		
7	AUD		
8	CHF		
9	KRW		
10	HKD		



About SWIFT

SWIFT is a member-owned cooperative that provides the communications platform, products and services to connect more than 11,000 financial institutions and corporations in more than 200 countries and territories. SWIFT enables its users to exchange automated, standardised financial information securely and reliably, thereby lowering costs, reducing operational risk and eliminating operational inefficiencies. SWIFT also brings the financial community together to work collaboratively to shape market practice, define standards and debate issues of mutual interest.

www.swift.com

Disclaimer

SWIFT does not guarantee the fitness for purpose, completeness, or accuracy of the RMB Tracker, and reserves the right to rectify past RMB Tracker data. SWIFT provides the RMB Tracker on an 'as is' basis, and for information purposes only. As a mere informative publication, the RMB Tracker is not meant to provide any recommendation or advice. Any person consulting the RMB Tracker remains solely and fully responsible for all decisions based, in full or in part, on RMB Tracker data. SWIFT disclaims all liability regarding a person's use of the RMB Tracker. The RMB Tracker is a SWIFT publication.

Key resources for more information: <u>RMB Package</u> <u>Business Intelligence solutions</u>